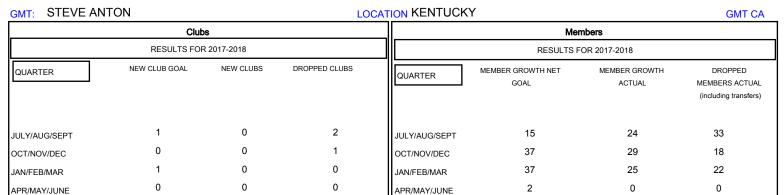
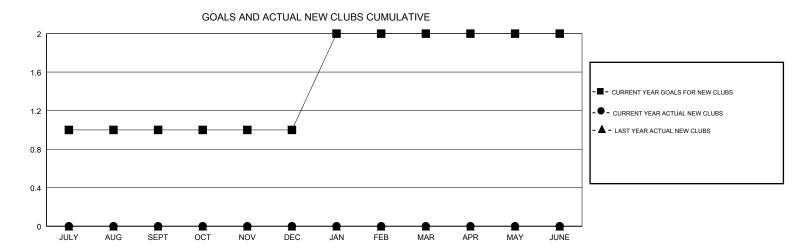


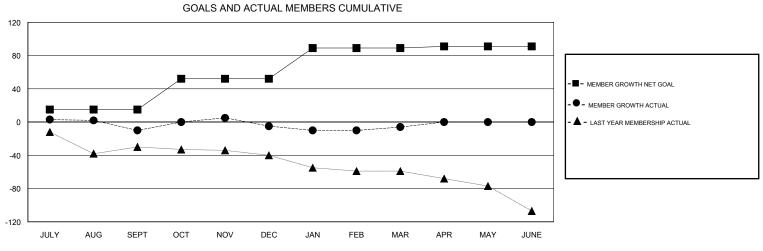
MONTHLY MEMBERSHIP PROGRESS REPORT

District 43 E

Results as of: 03/31/2018







DROPPED CLUBS: 3		21 CLUBS OF 35 ADDED 1 OR MORE NEW MEMBERS	GENDER DISTRIBUTION MALE 643 (71.37%) FEMALE 258 (28.63%)	
DROPPED MEMBERS			Women Percentage Fiscal Year Goal: 3%	
DECEASED	8	CLICK HERE FOR CUMULATIVE MEMBERSHIP DATA	TOTAL FAMILY UNIT MEMBERS	197
CLUB CANCELLED	0			100
OTHER	65		FAMILY MEMBERS PAYING HALF 1 DUES	
TOTAL	73			